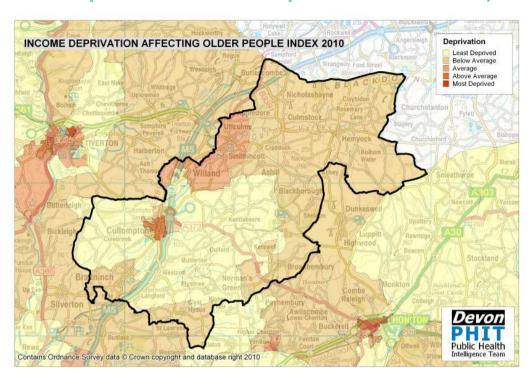
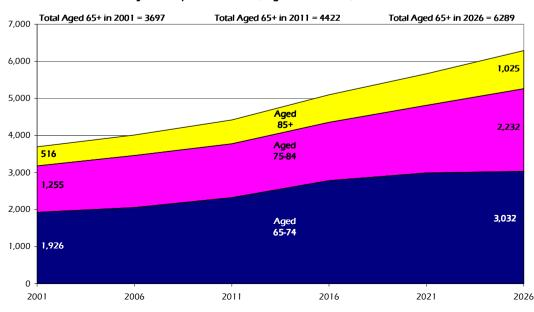
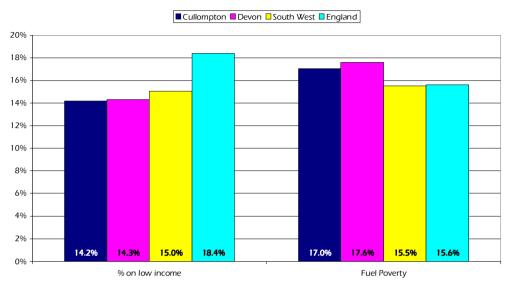
## Cullompton Older People Profile 2010/11



## Projected Population Growth, Aged 65 and over, 2001 to 2026



## Older People on Low Income and Household Fuel Poverty by Area



## Estimated number of people with selected health conditions, aged 65 years and over

Health Problem	2011	2016	2021	2026
Depression	382	439	487	541
Severe Depression	121	139	154	176
Dementia	285	322	372	438
Longstanding health condition caused by heart attack	217	249	277	310
Longstanding health condition caused by stroke	102	118	132	149
Longstanding health condition caused by bronchitis/emphysema	75	86	96	106
Fall in last 12 months	1,186	1,357	1,524	1,715
Regular continence problems	732	838	937	1,057
Moderate or severe visual impairment	390	443	499	574
Moderate or severe hearing impairment	1,894	2,138	2,426	2,834
Learning Disability	92	106	118	130